Elabscience Biotechnology Co., Ltd.



A Reliable Research Partner in Life Science and Medicine

HSF2BP Polyclonal Antibody

catalog number: E-AB-18069

Note: Centrifuge before opening to ensure complete recovery of vial contents.

Description

Reactivity Human

Immunogen Synthetic peptide of human HSF2BP

Host Rabbit Isotype IgG

Purification Antigen affinity purification


Conjugation Unconjugated

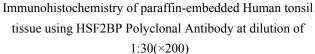
Buffer Phosphate buffered solution, pH 7.4, containing 0.05% stabilizer and 50% glycerol.

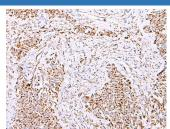
Applications Recommended Dilution

IHC 1:30-1:150

Data







Immunohistochemistry of paraffin-embedded Human ovarian cancer tissue using HSF2BP Polyclonal Antibody at dilution of 1:30(×200)

Preparation & Storage

Storage Storage Store at -20°C Valid for 12 months. Avoid freeze / thaw cycles.

Shipping The product is shipped with ice pack, upon receipt, store it immediately at the

temperature recommended.

Background

HSF2 binding protein (HSF2BP) associates with HSF2. The interaction occurs between the trimerization domain of HSF2 and the amino terminal hydrophilic region of HSF2BP that comprises two leucine zipper motifs. HSF2BP may therefore be involved in modulating HSF2 activation.