Elabscience Biotechnology Co., Ltd.



A Reliable Research Partner in Life Science and Medicine

BUB1 Polyclonal Antibody

catalog number: E-AB-14807

Note: Centrifuge before opening to ensure complete recovery of vial contents.

Description

Reactivity Human

Immunogen Recombinant protein of human BUB1

Host Rabbit Isotype IgG

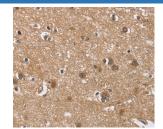
Purification Affinity purification
Conjugation Unconjugated

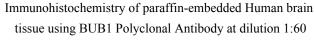
Buffer Phosphate buffered solution, pH 7.4, containing 0.05% stabilizer and 50% glycerol.

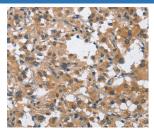
Applications Recommended Dilution

IHC 1:50-1:200

Data







Immunohistochemistry of paraffin-embedded Human thyroid cancer tissue using BUB1 Polyclonal Antibody at dilution 1:60

Preparation & Storage

Storage Store at -20°C Valid for 12 months. Avoid freeze / thaw cycles.

Shipping The product is shipped with ice pack, upon receipt, store it immediately at the

temperature recommended.

Background

This gene encodes a serine/threonine-protein kinase that play a central role in mitosis. The encoded protein functions in part by phosphorylating members of the mitotic checkpoint complex and activating the spindle checkpoint. This protein also plays a role in inhibiting the activation of the anaphase promoting complex/cyclosome. This protein may also function in the DNA damage response. Mutations in this gene have been associated with aneuploidy and several forms of cancer. Alternate splicing results in multiple transcript variants.