

A Reliable Research Partner in Life Science and Medicine

# **PRDX3 Polyclonal Antibody**

catalog number: E-AB-14313

Note: Centrifuge before opening to ensure complete recovery of vial contents.

#### **Description**

Reactivity Human; Mouse; Rat

**Immunogen** Recombinant protein of human PRDX3

**Host** Rabbit Isotype IgG


Purification Affinity purification

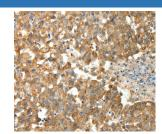
Buffer Phosphate buffered solution, pH 7.4, containing 0.05% stabilizer and 50% glycerol.

#### **Applications Recommended Dilution**

1:500-1:2000 WB 1:50-1:200 IHC

#### Data

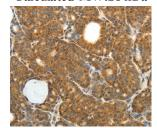




Western Blot analysis of Hela, 293T and MCF7 cell, Human Immunohistochemistry of paraffin-embedded Human breast fetal brain tissue and Jurkat cell using PRDX3 Polyclonal Antibody at dilution of 1:800

cancer using PRDX3 Polyclonal Antibody at dilution of 1:50

#### Calculated-MW:28 kDa



Immunohistochemistry of paraffin-embedded Human thyroid cancer using PRDX3 Polyclonal Antibody at dilution of 1:50

## **Preparation & Storage**

Store at -20°C Valid for 12 months. Avoid freeze / thaw cycles. Storage

Shipping The product is shipped with ice pack, upon receipt, store it immediately at the

temperature recommended.

#### Background

#### For Research Use Only

### **Elabscience Bionovation Inc.**



A Reliable Research Partner in Life Science and Medicine

This gene encodes a protein with antioxidant function and is localized in the mitochondrion. This gene shows significant nucleotide sequence similarity to the gene coding for the C22 subunit of Salmonella typhimurium alkylhydroperoxide reductase. Expression of this gene product in E. coli deficient in the C22-subunit gene rescued resistance of the bacteria to alkylhydroperoxide. The human and mouse genes are highly conserved, and they map to the regions syntenic between mouse and human chromosomes. Sequence comparisons with recently cloned mammalian homologues suggest that these genes consist of a family that is responsible for regulation of cellular proliferation, differentiation, and antioxidant functions. Two transcript variants encoding two different isoforms have been found for this gene.

For Research Use Only

Toll-free: 1-888-852-8623 Web:<u>w w w .elabscience.com</u>

Tel: 1-832-243-6086 Email:techsupport@elabscience.com Fax: 1-832-243-6017