## **Elabscience Biotechnology Co., Ltd.**



A Reliable Research Partner in Life Science and Medicine

# **NFS1 Polyclonal Antibody**

catalog number: E-AB-19153

Note: Centrifuge before opening to ensure complete recovery of vial contents.

#### Description

Reactivity Human

**Immunogen** Fusion protein of human NFS1

Rabbit **Host Is otype** IgG

Purification Antigen affinity purification

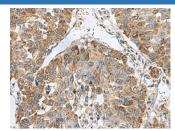
Conjugation Unconjugated

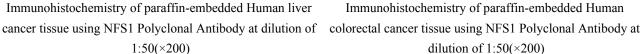
Buffer Phosphate buffered solution, pH 7.4, containing 0.05% stabilizer and 50% glycerol.

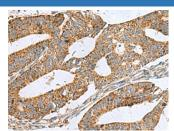
**Recommended Dilution Applications** 

1:50-1:200 IHC

#### Data







Immunohistochemistry of paraffin-embedded Human dilution of  $1:50(\times 200)$ 

## Preparation & Storage

Storage Store at -20°C Valid for 12 months. Avoid freeze / thaw cycles.

Shipping The product is shipped with ice pack, upon receipt, store it immediately at the

temperature recommended.

## Background

Iron-sulfur clusters are required for the function of many cellular enzymes. The proteins encoded by this gene supply inorganic sulfur to these clusters by removing the sulfur from cysteine, creating alanine in the process. This gene uses alternate in-frame translation initiation sites to generate mitochondrial forms and cytoplasmic/nuclear forms. Selection of the alternative initiation sites is determined by the cytosolic pH. The encoded proteins belong to the class-V family of pyridoxal phosphate-dependent aminotransferases. Alternatively spliced transcript variants have been described.