A Reliable Research Partner in Life Science and Medicine

# **NOX3 Polyclonal Antibody**

catalog number: E-AB-13465

Note: Centrifuge before opening to ensure complete recovery of vial contents.

#### **Description**

Reactivity Human

Immunogen Synthetic peptide of human NOX3

Host Rabbit
Isotype IgG


**Purification** Affinity purification

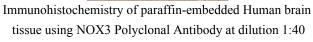
**Buffer** Phosphate buffered solution, pH 7.4, containing 0.05% stabilizer and 50% glycerol.

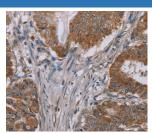
## **Applications** Recommended Dilution

**IHC** 1:50-1:200

#### Data







Immunohistochemistry of paraffin-embedded Human esophagus cancer tissue using NOX3 Polyclonal Antibody at dilution 1:40

### Preparation & Storage

Storage Storage Store at -20°C Valid for 12 months. Avoid freeze / thaw cycles.

**Shipping** The product is shipped with ice pack, upon receipt, store it immediately at the

temperature recommended.

## Background

This gene encodes a member of the NOX family of NADPH oxidases. These enzymes have the capacity to generate superoxide and other reactive oxygen species (ROS) and transport electrons across the plasma membrane. The ROS generated by family members have been implicated in numerous biological functions including host defense, posttranlational processing of proteins, cellular signaling, regulation of gene expression, and cell differentiation.

Fax: 1-832-243-6017