Elabscience®


KCNK9 Polyclonal Antibody

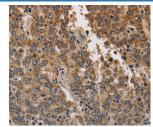
catalog number: E-AB-16539

Note: Centrifuge before opening to ensure complete recovery of vial contents.

Description	
Reactivity	Human
Immunogen	Synthetic peptide of human KCNK9
Host	Rabbit
Is otype	IgG
Purification	Affinity purification
Conjugation	Unconjugated
Buffer	Phosphate buffered solution, pH 7.4, containing 0.05% stabilizer and 50% glycerol.
Applications	Recommended Dilution
WB	1:500-1:2000
IHC	1:100-1:300

Data

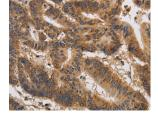




Western Blot analysis of Human paraneoplastic and normal kidney tissue using KCNK9 Polyclonal Antibody at dilution of 1:650

Immunohistochemistry of paraffin-embedded Human liver cancer using KCNK9 Polyclonal Antibody at dilution of 1:40





Immunohistochemistry of paraffin-embedded Human colon cancer using KCNK9 Polyclonal Antibody at dilution of 1:40

Preparation & Storage	
Storage	Store at -20°C Valid for 12 months. Avoid freeze / thaw cycles.
Shipping	The product is shipped with ice pack, upon receipt, store it immediately at the
	temperature recommended.

Background

Elabscience®

This gene encodes a protein that contains multiple transmembrane regions and two pore-forming P domains and functions as a pH-dependent potassium channel. Amplification and overexpression of this gene have been observed in several types of human carcinomas. This gene is imprinted in the brain, with preferential expression from the maternal allele. A mutation in this gene was associated with Birk-Barel mental retardation dysmorphism syndrome. Alternative splicing results in multiple transcript variants.