

A Reliable Research Partner in Life Science and Medicine

PDGFRA Monoclonal Antibody

catalog number: E-AB-22143

Note: Centrifuge before opening to ensure complete recovery of vial contents.

Description

Reactivity Human; Mouse; Rat

Immunogen Synthetic Peptide of PDGFRα

Host Mouse Isotype IgG Clone 4E7

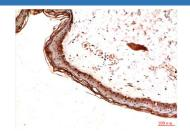
Purification Protein A purification

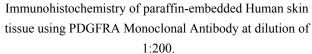
Buffer Phosphate buffered solution, pH 7.4, containing 0.05% stabilizer, 0.5% protein

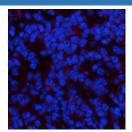
protectant and 50% glycerol.

| Applications | Recommended Dilution |
|--------------|----------------------|
| IHC | 1:100-200 |
| IF | 1:100-200 |

Data







Immunofluorescence analysis of Mouse spleen tissue using PDGFRA Monoclonal Antibody at dilution of 1:200.

Preparation & Storage

Storage Storage Store at -20°C Valid for 12 months. Avoid freeze / thaw cycles.

Shipping The product is shipped with ice pack, upon receipt, store it immediately at the

temperature recommended.

Background

Receptor that binds both PDGFA and PDGFB and has a tyrosine-protein kinase activity.

Fax: 1-832-243-6017