

A Reliable Research Partner in Life Science and Medicine

# **CD297 Polyclonal Antibody**

catalog number: E-AB-12996

Note: Centrifuge before opening to ensure complete recovery of vial contents.

### Description

Reactivity Human; Mouse

Immunogen Synthetic peptide of human ART4

Host Rabbit
Isotype IgG


**Purification** Affinity purification

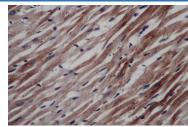
**Buffer** Phosphate buffered solution, pH 7.4, containing 0.05% stabilizer and 50% glycerol.

# **Applications** Recommended Dilution

**WB** 1:500-1:2000 **IHC** 1:25-1:100

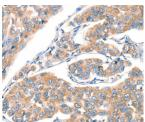
## Data





Western Blot analysis of Mouse kidney, liver, heart and brain Immunohistochemistry of paraffin-embedded Rat heart using tissue using CD297 Polyclonal Antibody at dilution of 1:667 CD297 Polyclonal Antibody at dilution of 1:50

#### Calculated-MW:36 kDa



Immunohistochemistry of paraffin-embedded Human breast cancer using CD297 Polyclonal Antibody at dilution of 1:30

# Preparation & Storage

Store at -20°C Valid for 12 months. Avoid freeze / thaw cycles.

**Shipping** The product is shipped with ice pack, upon receipt, store it immediately at the

temperature recommended.

# Background

This gene encodes a protein that contains a mono-ADP-ribosylation (ART) motif. It is a member of the ADP-ribosyltransferase gene family but enzymatic activity has not been demonstrated experimentally. Antigens of the Dombrock blood group system are located on the gene product, which is glycosylphosphatidylinosotol-anchored to the erythrocyte membrane. Allelic variants, some of which lead to adverse transfusion reactions, are known.

## For Research Use Only

Toll-free: 1-888-852-8623 Web:www.elabscience.com

Tel: 1-832-243-6086 Email:techsupport@elabscience.com