



A Reliable Research Partner in Life Science and Medicine

# **GIMAP2** Polyclonal Antibody

catalog number: E-AB-18987

Note: Centrifuge before opening to ensure complete recovery of vial contents.

#### **Description**

Reactivity Human

**Immunogen** Fusion protein of human GIMAP2

Host Rabbit Isotype IgG

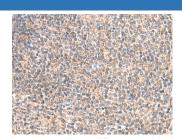
**Purification** Antigen affinity purification

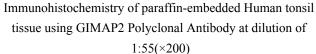
**Buffer** Phosphate buffered solution, pH 7.4, containing 0.05% stabilizer and 50% glycerol.

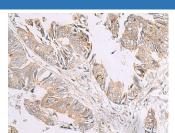
# **Applications** Recommended Dilution

**IHC** 1:50-1:300

#### Data







Immunohistochemistry of paraffin-embedded Human colorectal cancer tissue using GIMAP2 Polyclonal Antibody at dilution of 1:55(×200)

## **Preparation & Storage**

Storage Storage Store at -20°C Valid for 12 months. Avoid freeze / thaw cycles.

**Shipping** The product is shipped with ice pack, upon receipt, store it immediately at the

temperature recommended.

### Background

This gene encodes a protein belonging to the GTP-binding superfamily and to the immuno-associated nucleotide (IAN) subfamily of nucleotide-binding proteins. In humans, the IAN subfamily genes are located in a cluster at 7q36.1.GIMAP2 (GTPase, IMAP Family Member 2) is a Protein Coding gene. Diseases associated with GIMAP2 include Behcet Syndrome. GO annotations related to this gene include GTP binding. An important paralog of this gene is GIMAP1-GIMAP5.

Rev. V1.6