#### **Elabscience Bionovation Inc.**



A Reliable Research Partner in Life Science and Medicine

# **NDUFAB1 Polyclonal Antibody**

catalog number: E-AB-13443

Note: Centrifuge before opening to ensure complete recovery of vial contents.

#### **Description**

Reactivity Human; Mouse

Immunogen Synthetic peptide of human NDUFAB1

Host Rabbit Isotype IgG

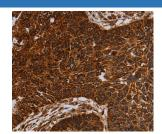
**Purification** Affinity purification

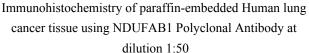
**Buffer** Phosphate buffered solution, pH 7.4, containing 0.05% stabilizer and 50% glycerol.


**Applications** Recommended Dilution

**IHC** 1:100-1:300

#### Data







Immunohistochemistry of paraffin-embedded Human prostate cancer tissue using NDUFAB1 Polyclonal Antibody at dilution 1:50

### **Preparation & Storage**

Storage Storage Store at -20°C Valid for 12 months. Avoid freeze / thaw cycles.

**Shipping** The product is shipped with ice pack, upon receipt, store it immediately at the

temperature recommended.

## Background

NDUFAB1 (NADH dehydrogenase (ubiquinone) 1, alpha/beta subcomplex, 1), also known as SDAP, ACP (acyl carrier protein) or FASN2A, is one of about 45 subunits comprising Complex I of the oxidative phosphorylation electron transport chain. Consisting of 156 amino acids and localizing to mitochondria, NDUFAB1 functions as an accessory subunit of the multi-protein mitochondrial membrane respiratory chain NADH dehydrogenase complex (known as Complex I). Complex I plays an important role in the transfer of electrons from NADH to the respiratory chain, a process that is essential for cellular respiration. NDUFAB1 contains one acyl carrier domain and is encoded by a gene that maps to human chromosome 16p12.2 and mouse chromosome 7 F3.

Fax: 1-832-243-6017