# **CYP27A1 Polyclonal Antibody**

catalog number: E-AB-11121



Note: Centrifuge before opening to ensure complete recovery of vial contents.

Description

**Reactivity** Human

**Immunogen** Recombinant protein of human CYP27A1

Host Rabbit Isotype IgG


PurificationAffinity purificationConjugationUnconjugated

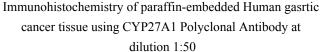
buffer Phosphate buffered solution, pH 7.4, containing 0.05% stabilizer and 50% glycerol.

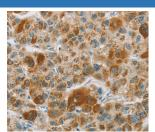
Applications Recommended Dilution

**IHC** 1:50-1:200

## Data







Immunohistochemistry of paraffin-embedded Human liver cancer tissue using CYP27A1 Polyclonal Antibody at dilution 1:50

## **Preparation & Storage**

Storage Storage Store at -20°C Valid for 12 months. Avoid freeze / thaw cycles.

**Shipping** The product is shipped with ice pack, upon receipt, store it immediately at the

temperature recommended.

## Background

This gene encodes a member of the cytochrome P450 superfamily of enzymes. The cytochrome P450 proteins are monooxygenases which catalyze many reactions involved in drug metabolism and synthesis of cholesterol, steroids and other lipids. This mitochondrial protein oxidizes cholesterol intermediates as part of the bile synthesis pathway. Since the conversion of cholesterol to bile acids is the major route for removing cholesterol from the body, this protein is important for overall cholesterol homeostasis. Mutations in this gene cause cerebrotendinous xanthomatosis, a rare autosomal recessive lipid storage disease.

## For Research Use Only