Elabscience®


HSD3B1 Polyclonal Antibody

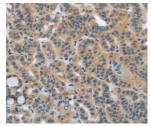
catalog number: E-AB-15112

Note: Centrifuge before opening to ensure complete recovery of vial contents.

an mbinant protein of human HSD3B1 it
•
it .
ity purification
phate buffered solution, pH 7.4, containing 0.05% stabilizer and 50% glycerol.
commended Dilution
)-1:1000

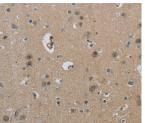
Data





HSD3B1 Polyclonal Antibody at dilution of 1:250

Calculated-MW:42 kDa



Western Blot analysis of Human adrenal gland tissue using Immunohistochemistry of paraffin-embedded Human thyroid cancer using HSD3B1 Polyclonal Antibody at dilution of 1:40

Immunohistochemistry of paraffin-embedded Human brain

using HSD3B1 Polyclonal Antibody at dilution of 1:40

Preparation & Storage Storage

Shipping

Store at -20°C Valid for 12 months. Avoid freeze / thaw cycles. The product is shipped with ice pack, upon receipt, store it immediately at the temperature recommended.

Background

3 beta-hydroxysteroid dehydrogenase (3β-HSD), also known as HSD3B1 or HSDB3, is a bifunctional enzyme that plays a crucial role in the synthesis of all classes of hormonal steroids. Two human 3β -HSD proteins, designated type I (3β -HSD) and type II (3β -HSD2), are expressed by different genes and function in different areas of the body.