Elabscience Bionovation Inc.



A Reliable Research Partner in Life Science and Medicine

DCAF6 Polyclonal Antibody

catalog number: E-AB-16662

Note: Centrifuge before opening to ensure complete recovery of vial contents.

Description

Reactivity Human; Mouse

Immunogen Synthetic peptide of human DCAF6

Host Rabbit
Isotype IgG

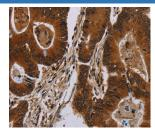
Purification Affinity purification

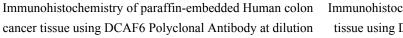
Buffer Phosphate buffered solution, pH 7.4, containing 0.05% stabilizer and 50% glycerol.

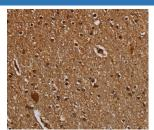
Applications Recommended Dilution

IHC 1:50-1:200

Data







Immunohistochemistry of paraffin-embedded Human brain tissue using DCAF6 Polyclonal Antibody at dilution 1:50

1:50

Preparation & Storage

Storage Storage Store at -20°C Valid for 12 months. Avoid freeze / thaw cycles.

Shipping The product is shipped with ice pack, upon receipt, store it immediately at the

temperature recommended.

Background

NRIP (Nuclear receptor interaction protein), also known as IQWD1 (IQ motif and WD repeat-containing protein 1), MSTP055, ARCAP or PC326, is an 860 amino acid protein that localizes to the nucleus and contains one IQ domain and seven WD-repeats. Expressed in testis, skeletal muscle, prostate and heart, NRIP functions as a ligand-dependent coactivator of nuclear receptors and specifically enhances the transcriptional activity of AR (androgen receptor) and GR (glucocorticoid receptor). NRIP exists as three isoforms that are produced by alternative splicing events.