# **CERK Polyclonal Antibody**

catalog number: E-AB-14742



Note: Centrifuge before opening to ensure complete recovery of vial contents.

Description

**Reactivity** Human; Mouse

Immunogen Recombinant protein of human CERK

Host Rabbit Isotype IgG


PurificationAffinity purificationConjugationUnconjugated

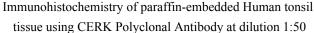
buffer Phosphate buffered solution, pH 7.4, containing 0.05% stabilizer and 50% glycerol.

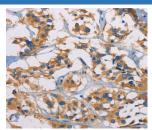
Applications Recommended Dilution

**IHC** 1:25-1:100

### Data







Immunohistochemistry of paraffin-embedded Human thyroid cancer tissue using CERK Polyclonal Antibody at dilution 1:50

## **Preparation & Storage**

Storage Storage Store at -20°C Valid for 12 months. Avoid freeze / thaw cycles.

**Shipping** The product is shipped with ice pack, upon receipt, store it immediately at the

temperature recommended.

### Background

CERK converts ceramide to ceramide 1-phosphate (C1P), a sphingolipid metabolite. Both CERK and C1P have been implicated in various cellular processes, including proliferation, apoptosis, phagocytosis, and inflammation. Catalyzes specifically the phosphorylation of ceramide to form ceramide 1-phosphate. Acts efficiently on natural and analog ceramides (C6, C8, C16 ceramides, and C8-dihydroceramide), to a lesser extent on C2-ceramide and C6-dihydroceramide, but not on other lipids, such as various sphingosines. Binds phosphoinositides.

## For Research Use Only