
# **ADIPOQ Polyclonal Antibody**

Catalog Number:E-AB-60719 1 Publications



*Note:* Centrifuge before opening to ensure complete recovery of vial contents.

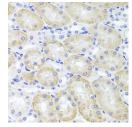
Description	
Reactivity	Human,Mouse,Rat
Immunogen	Recombinant fusion protein of human ADIPOQ (NP_004788.1).
Host	Rabbit
Isotype	IgG
Purification	Affinity purification
Conjugation	Unconjugated
Formulation	PBS with 0.02% sodium azide, 50% glycerol, pH7.3.
Applications	Recommended Dilution
WB	1:500-1:2000
IHC	1:50-1:100
Data	



using ADIPOQ Polyclonal Antibody at dilution of

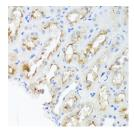
1:1000.

Observed Mw:30kDa Calculated Mw:26kDa



Immunohistochemistry of paraffin-embedded Mouse kidney using ADIPOQ Polyclonal Antibody at dilution of 1:100 (40x lens).

Immunohistochemistry of paraffin-embedded Human liver damage using ADIPOQ Polyclonal Antibody at dilution of 1:100 (40x lens).



Immunohistochemistry of paraffin-embedded Rat kidney using ADIPOQ Polyclonal Antibody at dilution of 1:100 (40x lens).

### **Preparation & Storage**

Storage

Store at -20°C. Avoid freeze / thaw cycles.

#### **Background**

This gene is expressed in adipose tissue exclusively. It encodes a protein with similarity to collagens X and VIII and complement factor C1q. The encoded protein circulates in the plasma and is involved with metabolic and hormonal

## For Research Use Only

A Reliable Research Partner in Life Science and Medicine

Toll-free: 1-888-852-8623 Web: <u>www.elabscience.com</u>

# **ADIPOQ Polyclonal Antibody**

Catalog Number:E-AB-60719 1 Publications



processes. Mutations in this gene are associated with adiponectin deficiency. Multiple alternatively spliced variants, encoding the same protein, have been identified.

### For Research Use Only

A Reliable Research Partner in Life Science and Medicine Toll-free: 1-888-852-8623 Tel: 1-832-243-6086 Web: www.elabscience.com Email: techsupport@elabscience.com