Elabscience Biotechnology Co., Ltd.



A Reliable Research Partner in Life Science and Medicine

INPP5K Polyclonal Antibody

catalog number: E-AB-19044

Note: Centrifuge before opening to ensure complete recovery of vial contents.

Description

Reactivity Human

Immunogen Fusion protein of human INPP5K

Host Rabbit Isotype IgG

Purification Antigen affinity purification


Conjugation Unconjugated

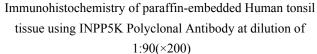
Buffer Phosphate buffered solution, pH 7.4, containing 0.05% stabilizer and 50% glycerol.

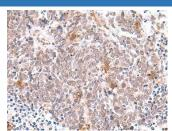
Applications Recommended Dilution

IHC 1:50-1:300

Data







Immunohistochemistry of paraffin-embedded Human lung cancer tissue using INPP5K Polyclonal Antibody at dilution of 1:90(×200)

Preparation & Storage

Storage Store at -20°C Valid for 12 months. Avoid freeze / thaw cycles.

Shipping The product is shipped with ice pack, upon receipt, store it immediately at the

temperature recommended.

Background

This gene encodes a protein with 5-phosphatase activity toward polyphosphate inositol. The protein localizes to the cytosol in regions lacking actin stress fibers. It is thought that this protein may negatively regulate the actin cytoskeleton. Alternatively spliced transcript variants encoding different isoforms have been identified.