## Elabscience Biotechnology Co., Ltd.



A Reliable Research Partner in Life Science and Medicine

# **CYP11A1 Polyclonal Antibody**

catalog number: E-AB-14914

Note: Centrifuge before opening to ensure complete recovery of vial contents.

### Description

**Reactivity** Human

Immunogen Recombinant protein of human CYP11A1

Host Rabbit Isotype IgG

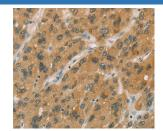
Purification Affinity purification
Conjugation Unconjugated

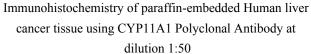
**Buffer** Phosphate buffered solution, pH 7.4, containing 0.05% stabilizer and 50% glycerol.

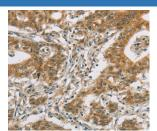
Applications Recommended Dilution

IHC 1:50-1:200

#### Data







Immunohistochemistry of paraffin-embedded Human gastric cancer tissue using CYP11A1 Polyclonal Antibody at dilution 1:50

## Preparation & Storage

Storage Storage Store at -20°C Valid for 12 months. Avoid freeze / thaw cycles.

**Shipping** The product is shipped with ice pack, upon receipt, store it immediately at the

temperature recommended.

## Background

This gene encodes a member of the cytochrome P450 superfamily of enzymes. The cytochrome P450 proteins are monooxygenases which catalyze many reactions involved in drug metabolism and synthesis of cholesterol, steroids and other lipids. This protein localizes to the mitochondrial inner membrane and catalyzes the conversion of cholesterol to pregnenolone, the first and rate-limiting step in the synthesis of the steroid hormones. Two transcript variants encoding different isoforms have been found for this gene. The cellular location of the smaller isoform is unclear since it lacks the mitochondrial-targeting transit peptide.