### **Elabscience Bionovation Inc.**



A Reliable Research Partner in Life Science and Medicine

# **CD133 Polyclonal Antibody**

catalog number: E-AB-16223

Note: Centrifuge before opening to ensure complete recovery of vial contents.

### **Description**

Reactivity Human; Mouse

Immunogen Synthetic peptide of human PROM1

Host Rabbit Isotype IgG

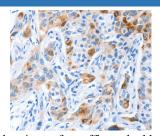
**Purification** Affinity purification

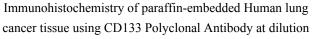
**Buffer** Phosphate buffered solution, pH 7.4, containing 0.05% stabilizer and 50% glycerol.

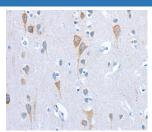
# **Applications** Recommended Dilution

**IHC** 1:50-1:200

### Data







Immunohistochemistry of paraffin-embedded Human brain tissue using CD133 Polyclonal Antibody at dilution 1:70

1:70

## Preparation & Storage

Storage Storage Store at -20°C Valid for 12 months. Avoid freeze / thaw cycles.

**Shipping** The product is shipped with ice pack, upon receipt, store it immediately at the

temperature recommended.

### Background

This gene encodes a pentaspan transmembrane glycoprotein. The protein localizes to membrane protrusions and is often expressed on adult stem cells, where it is thought to function in maintaining stem cell properties by suppressing differentiation. Mutations in this gene have been shown to result in retinitis pigmentosa and Stargardt disease. Expression of this gene is also associated with several types of cancer. This gene is expressed from at least five alternative promoters that are expressed in a tissue-dependent manner. Multiple transcript variants encoding different isoforms have been found for this gene.

Fax: 1-832-243-6017