Elabscience Biotechnology Co., Ltd.



A Reliable Research Partner in Life Science and Medicine

RAB5A Polyclonal Antibody

catalog number: E-AB-40241

Note: Centrifuge before opening to ensure complete recovery of vial contents.

Description

Reactivity Human

Immunogen Recombinant Human Ras-related protein Rab-5A protien

Host Is otype IgG

Purification Antigen Affinity Purification

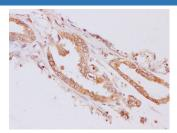
Conjugation Unconjugated

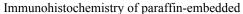
Buffer PBS with 0.05% proclin 300, 1% protective protein and 50% glycerol,pH7.4

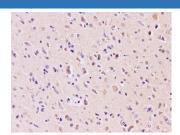
Recommended Dilution Applications

1:50-1:200 **IHC**

Data







Immunohistochemistry of paraffin-embedded human Humanpancreas cancer using RAB5A Polyclonal Antibody at gliomas using RAB5A Polyclonal Antibody at dilution of

dilution of 1:200 1:200

Preparation & Storage

Storage Store at -20°C Valid for 12 months. Avoid freeze / thaw cycles.

Shipping The product is shipped with ice pack, upon receipt, store it immediately at the

temperature recommended.

Background

Rab5a belongs to the Rab GTPases family proteins, which play roles in endocytosis, exocytosis, and vesicular transportation. Rab family proteins were recently reported to play important roles in human cancer progression. Rab5a was reported to be overexpressed in breast and ovarian cancers and associated with proliferation and invasion.