A Reliable Research Partner in Life Science and Medicine

Recombinant Human CD40L/TNFSF5 Protein (His Tag)

Catalog Number: PKSH033726

Note: Centrifuge before opening to ensure complete recovery of vial contents.

\mathbf{r}		crip					
	00	0	РΤ	n	ŤΤ		m
v	\mathbf{c}	v.		w	w	w	ш

Species Human

Source HEK293 Cells-derived Human CD40L; TNFSF5 protein Glu108-Leu261, with an N-

terminal His

Calculated MW 19.1 kDa
Observed MW 19-22 kDa
Accession P29965

Bio-activity Loaded Human CD40-Fc(PKSH032216) on Protein A Biosensor, can bind Human

CD40L-His(PKSH033726) with an affinity constant of 2.74 nM as determined in BLI

assay.

Properties

Purity > 95 % as determined by reducing SDS-PAGE.

Endotoxin < 1.0 EU per µg of the protein as determined by the LAL method.

Storage Generally, lyophilized proteins are stable for up to 12 months when stored at -20 to -80

°C. Reconstituted protein solution can be stored at 4-8°C for 2-7 days. Aliquots of

reconstituted samples are stable at < -20°C for 3 months.

Shipping This product is provided as lyophilized powder which is shipped with ice packs.

Formulation Lyophilized from a 0.2 μm filtered solution of PBS, 1mM EDTA, pH 7.4.

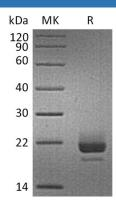
Normally 5% - 8% trehalose, mannitol and 0.01% Tween 80 are added as protectants

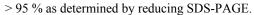
before lyophilization.

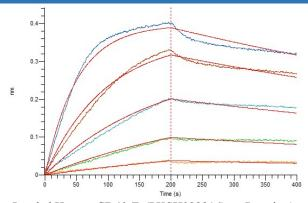
Please refer to the specific buffer information in the printed manual.

Reconstitution Please refer to the printed manual for detailed information.

Data







Loaded Human CD40-Fc(PKSH032216) on Protein A Biosensor, can bind Human CD40L-His(PKSH033726) with an affinity constant of 2.74 nM as determined in BLI assay.

Background

Elabscience®

Elabscience Biotechnology Co., Ltd.

A Reliable Research Partner in Life Science and Medicine

CD40 Ligand (CD40LG) is a type II transmembrane glycoprotein that belongs to the TNF superfamily. Like other TNF superfamily members; CD40LG exists as a trimer in membrane bound and soluble form; both of which are bioactive. CD40LG is a ligand for CD40; its ligation also initiates signal transduction in CD40LG expressing cells. CD40LG is a differentiation antigen that is expressed on the surface of T-cells. It stimulates B-cell proliferation and secretion of all immunoglobulin isotypes in the presence of cytokines. CD40LG has been shown to induce cytokine production and tumoricidal activity in peripheral blood monocytes. It also co-stimulates proliferation of activated T-cells and this is accompanied by the production of IFN-gamma; TNF-alpha; and IL2.