# **GJA5 Polyclonal Antibody**

catalog number: E-AB-18223



Note: Centrifuge before opening to ensure complete recovery of vial contents.

### Description

**Reactivity** Human

Immunogen Fusion protein of human GJA5

Host Rabbit Isotype IgG

**Purification** Antigen affinity purification

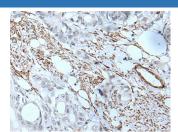
**Conjugation** Unconjugated

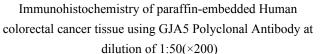
**buffer** Phosphate buffered solution, pH 7.4, containing 0.05% stabilizer and 50% glycerol.

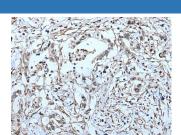
Applications Recommended Dilution

**IHC** 1:30-1:150

### Data







Immunohistochemistry of paraffin-embedded Human gastric cancer tissue using GJA5 Polyclonal Antibody at dilution of 1:50(×200)

## **Preparation & Storage**

Storage Storage Store at -20°C Valid for 12 months. Avoid freeze / thaw cycles.

**Shipping** The product is shipped with ice pack, upon receipt, store it immediately at the

temperature recommended.

### Background

This gene is a member of the connexin gene family. The encoded protein is a component of gap junctions, which are composed of arrays of intercellular channels that provide a route for the diffusion of low molecular weight materials from cell to cell. Mutations in this gene may be associated with atrial fibrillation. Alternatively spliced transcript variants encoding the same isoform have been described.

### For Research Use Only