# **CD137 Polyclonal Antibody**

Catalog Number: E-AB-11041



Note: Centrifuge before opening to ensure complete recovery of vial contents.

### **Description**

**Reactivity** Human

Immunogen Recombinant protein of human TNFRSF9

Host Rabbit
Isotype IgG

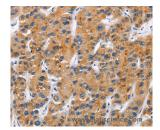
Purification Affinity purification
Conjugation Unconjugated

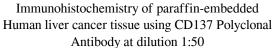
**Formulation** PBS with 0.05% sodium azide and 50% glycerol, PH7.4

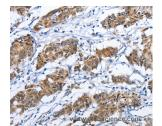
**Applications** Recommended Dilution

IHC 1:50-1:200

### Data







## Preparation & Storage

**Storage** Store at -20°C. Avoid freeze / thaw cycles.

## **Background**

The protein encoded by this gene is a member of the TNF-receptor superfamily. This receptor contributes to the clonal expansion, survival, and development of T cells. It can also induce proliferation in peripheral monocytes, enhance T cell apoptosis induced by TCR/CD3 triggered activation, and regulate CD28 co-stimulation to promote Th1 cell responses. The expression of this receptor is induced by lymphocyte activation. TRAF adaptor proteins have been shown to bind to this receptor and transduce the signals leading to activation of NF-kappaB.

## For Research Use Only

Toll-free: 1-888-852-8623 Tel: 1-832-243-6086 Fax: 1-832-243-6017

Web: www.elabscience.com Email: techsupport@elabscience.com