Elabscience®


HOMER1 Polyclonal Antibody

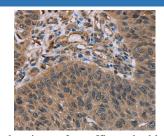
catalog number: E-AB-11296

Note: Centrifuge before opening to ensure complete recovery of vial contents.

Description	
Reactivity	Human;Mouse;Rat
Immunogen	Recombinant protein of human HOMER1
Host	Rabbit
Is otype	IgG
Purification	Affinity purification
Conjugation	Unconjugated
Buffer	Phosphate buffered solution, pH 7.4, containing 0.05% stabilizer and 50% glycerol.
Applications	Recommended Dilution
WB	1:500-1:2000
IHC	1:50-1:200

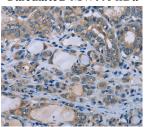
Data





Western Blot analysis of Mouse brain tissue using HOMER1 Polyclonal Antibody at dilution of 1:400

Calculated-MW:40 kDa



Immunohistochemistry of paraffin-embedded Human lung cancer using HOMER1 Polyclonal Antibody at dilution of 1:50

Immunohistochemistry of paraffin-embedded Human thyroid cancer using HOMER1 Polyclonal Antibody at dilution of

1:50

Preparation & Storage	
Storage	Store at -20°C Valid for 12 months. Avoid freeze / thaw cycles.
Shipping	The product is shipped with ice pack, upon receipt, store it immediately at the
	temperature recommended.

Background

This gene encodes a member of the homer family of dendritic proteins. Members of this family regulate group 1 metabotrophic glutamate receptor function.

For Research Use Only

Tel: 400-999-2100