# **VTN Polyclonal Antibody**

catalog number: E-AB-53203



Note: Centrifuge before opening to ensure complete recovery of vial contents.

Description

**Reactivity** Human

**Immunogen** Synthetic peptide of human VTN

Host Rabbit Isotype IgG

**Purification** Antigen affinity purification

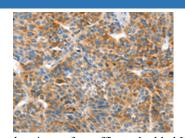
**Conjugation** Unconjugated

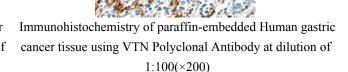
**buffer** Phosphate buffered solution, pH 7.4, containing 0.05% stabilizer and 50% glycerol.

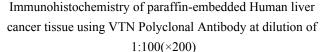
Applications Recommended Dilution

**IHC** 1:100-1:300

## Data







## Preparation & Storage

Storage Storage Store at -20°C Valid for 12 months. Avoid freeze / thaw cycles.

**Shipping** The product is shipped with ice pack, upon receipt, store it immediately at the

temperature recommended.

### Background

Vitronectin is a glycoprotein present in blood and in the extracellular matrix. Vitronectin is a multifunctional glycoprotein that mediates cell-to-substrate adhesion, inhibits the cytolytic action of the terminal complement cascade in vitro and binds to several serine protease inhibitors of the serpin family.

### For Research Use Only