Elabscience®


TXNL1 Polyclonal Antibody

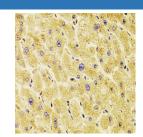
catalog number: E-AB-61887

Note: Centrifuge before opening to ensure complete recovery of vial contents.

Description	
Reactivity	Human;Mouse;Rat
Immunogen	Recombinant fusion protein of human TXNL1 (NP_004777.1).
Host	Rabbit
Is otype	IgG
Purification	Affinity purification
Buffer	Phosphate buffered solution, pH 7.4, containing 0.05% stabilizer and 50% glycerol.
Applications	Recommended Dilution
WB	1:500-1:2000
IHC	1:50-1:200
IF	1:50-1:200

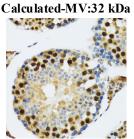
Data



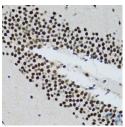


Western blot analysis of extracts of various cell lines using TXNL1 Polyclonal Antibody at dilution of 1:1000.

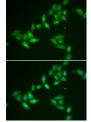
Observed-MV:32 kDa



Immunohistochemistry of paraffin-embedded Human liver damage using TXNL1 Polyclonal Antibody at dilution of 1:100 (40x lens).



Immunohistochemistry of paraffin-embedded Rat testis using Immunohistochemistry of paraffin-embedded Rat brain using TXNL1 Polyclonal Antibody at dilution of 1:100 (40x lens). TXNL1 Polyclonal Antibody at dilution of 1:100 (40x lens).



Immunofluorescence analysis of U2OS cells using TXNL1 Polyclonal Antibody

Preparation & Storage

For Research Use Only

Toll-free: 1-888-852-8623 Web:www.elabscience.com

Tel: 1-832-243-6086 Email:techsupport@elabscience.com Fax: 1-832-243-6017

Elabscience®

Elabscience Bionovation Inc. A Reliable Research Partner in Life Science and Medicine

StorageStore at -20°C Valid for 12 months. Avoid freeze / thaw cycles.ShippingThe product is shipped with ice pack,upon receipt,store it immediately at the
temperature recommended.

Background

TXNL1 (Thioredoxin Like 1) is a Protein Coding gene. Diseases associated with TXNL1 include Human Monocytic Ehrlichiosis and Ehrlichiosis. Gene Ontology (GO) annotations related to this gene include protein disulfide oxidoreductase activity. An important paralog of this gene is TXN.

For Research Use Only