# **GSTA2 Polyclonal Antibody**

catalog number: E-AB-10939



Note: Centrifuge before opening to ensure complete recovery of vial contents.

Description

**Reactivity** Human

Immunogen Recombinant protein of human GSTA2

Host Rabbit
Isotype IgG

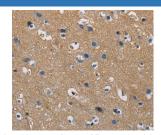
PurificationAffinity purificationConjugationUnconjugated

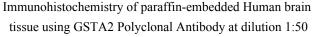
**buffer** Phosphate buffered solution, pH 7.4, containing 0.05% stabilizer and 50% glycerol.

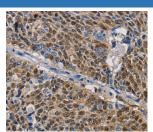
Applications Recommended Dilution

**IHC** 1:50-1:200

## Data







Immunohistochemistry of paraffin-embedded Human lung cancer tissue using GSTA2 Polyclonal Antibody at dilution 1:50

# **Preparation & Storage**

Storage Storage Store at -20°C Valid for 12 months. Avoid freeze / thaw cycles.

**Shipping** The product is shipped with ice pack, upon receipt, store it immediately at the

temperature recommended.

#### Background

Cytosolic and membrane-bound forms of glutathione S-transferase are encoded by two distinct supergene families. These enzymes function in the detoxification of electrophilic compounds, including carcinogens, therapeutic drugs, environmental toxins and products of oxidative stress, by conjugation with glutathione. The genes encoding these enzymes are known to be highly polymorphic. These genetic variations can change an individual's susceptibility to carcinogens and toxins as well as affect the toxicity and efficacy of some drugs.

## For Research Use Only