# **SEPT4 Polyclonal Antibody**

catalog number: E-AB-16226



Note: Centrifuge before opening to ensure complete recovery of vial contents.

Description

**Reactivity** Human

Immunogen Synthetic peptide of human SEPT4

Host Rabbit
Isotype IgG

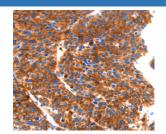
PurificationAffinity purificationConjugationUnconjugated

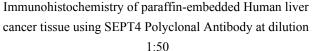
**buffer** Phosphate buffered solution, pH 7.4, containing 0.05% stabilizer and 50% glycerol.

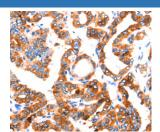
Applications Recommended Dilution

**IHC** 1:50-1:200

### Data







Immunohistochemistry of paraffin-embedded Human thyroid cancer tissue using SEPT4 Polyclonal Antibody at dilution 1:50

## Preparation & Storage

Storage Storage Store at -20°C Valid for 12 months. Avoid freeze / thaw cycles.

**Shipping** The product is shipped with ice pack, upon receipt, store it immediately at the

temperature recommended.

### Background

This gene is a member of the septin family of nucleotide binding proteins, originally described in yeast as cell division cycle regulatory proteins. Septins are highly conserved in yeast, Drosophila, and mouse, and appear to regulate cytoskeletal organization. Disruption of septin function disturbs cytokinesis and results in large multinucleate or polyploid cells. This gene is highly expressed in brain and heart. Alternatively spliced transcript variants encoding different isoforms have been described for this gene. One of the isoforms (known as ARTS) is distinct; it is localized to the mitochondria, and has a role in apoptosis and cancer.

### For Research Use Only