Elabscience Biotechnology Co., Ltd.



A Reliable Research Partner in Life Science and Medicine

RBM19 Polyclonal Antibody

catalog number: E-AB-52785

Note: Centrifuge before opening to ensure complete recovery of vial contents.

Description

Reactivity Human; Mouse

Immunogen Fusion protein of human RBM19

Host Rabbit Isotype IgG

Purification Antigen affinity purification

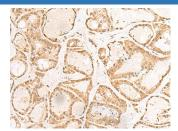
Conjugation Unconjugated

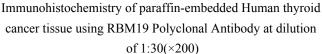
Buffer Phosphate buffered solution, pH 7.4, containing 0.05% stabilizer and 50% glycerol.

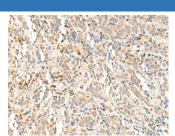
Applications Recommended Dilution

IHC 1:30-1:150

Data







Immunohistochemistry of paraffin-embedded Human cervical cancer tissue using RBM19 Polyclonal Antibody at dilution of 1:30(×200)

Preparation & Storage

Storage Storage Store at -20°C Valid for 12 months. Avoid freeze / thaw cycles.

Shipping The product is shipped with ice pack, upon receipt, store it immediately at the

temperature recommended.

Background

This gene encodes a nucleolar protein that contains six RNA-binding motifs. The encoded protein may be involved in regulating ribosome biogenesis. Multiple alternatively spliced variants, encoding the same protein, have been identified.