## Elabscience Biotechnology Co., Ltd.



A Reliable Research Partner in Life Science and Medicine

# **TNNT2 Polyclonal Antibody**

catalog number: E-AB-70232

Note: Centrifuge before opening to ensure complete recovery of vial contents.

#### Description

**Reactivity** Mouse; Rat

Immunogen KLH conjugated Synthetic peptide corresponding to Mouse Cardiac Troponin T

Host Rabbit Isotype IgG

Purification Affinity purification
Conjugation Unconjugated

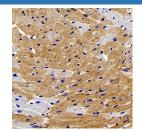
**Buffer** Phosphate buffered solution, pH 7.4, containing 0.05% stabilizer, 1% protein

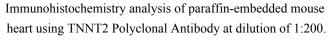
protectant and 50% glycerol.

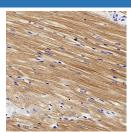
Applications Recommended Dilution

**IHC** 1:100-1:500

#### Data







Immunohistochemistry analysis of paraffin-embedded rat heart using TNNT2 Polyclonal Antibody at dilution of 1:200.

## Preparation & Storage

Storage Storage Store at -20°C Valid for 12 months. Avoid freeze / thaw cycles.

**Shipping** The product is shipped with ice pack, upon receipt, store it immediately at the

temperature recommended.

### Background

The protein encoded by this gene is the tropomyosin-binding subunit of the troponin complex, which is located on the thin filament of striated muscles and regulates muscle contraction in response to alterations in intracellular calcium ion concentration. Mutations in this gene have been associated with familial hypertrophic cardiomyopathy as well as with dilated cardiomyopathy. Transcripts for this gene undergo alternative splicing that results in many tissue-specific isoforms, however, the full-length nature of some of these variants has not yet been determined.

For Research Use Only