Elabscience Biotechnology Co., Ltd.



A Reliable Research Partner in Life Science and Medicine

PCNA Polyclonal Antibody

catalog number: E-AB-40514

Note: Centrifuge before opening to ensure complete recovery of vial contents.

Description

Reactivity Human; Mouse; Zebrafish

Immunogen Recombinant human PCNA protein expressed by E.coli

Host Rabbit Isotype IgG

Purification Antigen Affinity Purification


Conjugation Unconjugated


Buffer PBS with 0.05% Proclin 300, 1% protective protein and 50% glycerol, pH7.4

Applications Recommended Dilution

WB 1:1000-2000


Data





Western blot of Zebrafish whole lysates with anti-PCNA pAb at dilution of 1:1000.

Observed-MW:35 kDa Calculated-MW:35 kDa



Western blotting of anti-PCNA polyclonal antibody at dilution of 1:1000. Lane1: Hela, Lane2: A431

Observed-MW:35 kDa Calculated-MW:35 kDa

Western blotting of anti-PCNA polyclonal antibody at dilution of 1:1000. Lane1: NIH/3T3, Lane2: Raw264.7

Observed-MW:35 kDa Calculated-MW:35 kDa

Preparation & Storage

Storage Storage Store at -20°C Valid for 12 months. Avoid freeze / thaw cycles.

Shipping The product is shipped with ice pack, upon receipt, store it immediately at the

temperature recommended.

Background

Proliferating cell nuclear antigen (PCNA) is a DNA clamp that acts as a processivity factor for DNA polymerase δ in eukaryotic cells and is essential for replication. PCNA is a homotrimer and achieves its processivity by encircling the DNA, where

For Research Use Only